

THE UNEQUAL IMPACT OF THE CRISIS BY AGE: AN ANALYSIS BASED ON NATIONAL

Meritxell Solé (UB), Giorgos Papadomichelakis (UB), Guadalupe Souto (UAB), Elisenda Rentería (CED-UAB), Ció Patxot (UB)

WELTRANSIM PROJECT





Ageing Europe – An Application of National Transfer Accounts for Explaining and Projecting Trends in Public Finances



TRANSFER ACCOUNTS

The unequal impact of the crisis by age: An analysis based on National Transfer Accounts

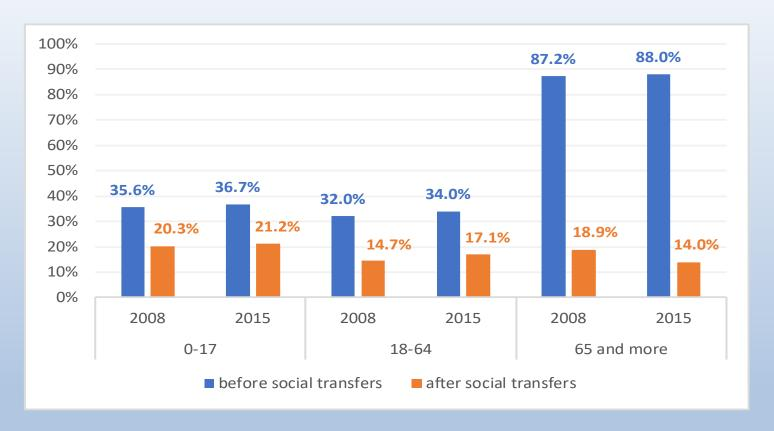
Giorgos Papadomichelakis (UB) Ció Patxot (UB) Elisenda Rentería (CED-UAB) Meritxell Solé (UB) Guadalupe Souto (UAB)





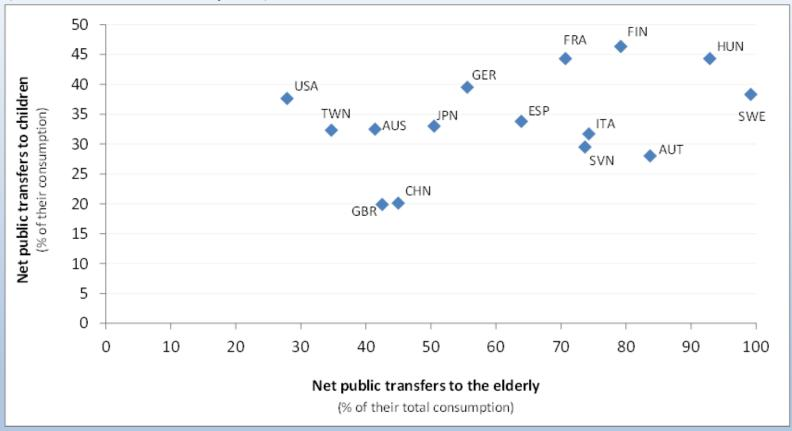
- The risk of poverty for children is, in general, higher than for other age groups
- The welfare state basically protects the elderly, but not (to the same extent) children
- The situation has worsened with the crisis in a significant number of countries

Population at risk of poverty in the EU before and after social transfers



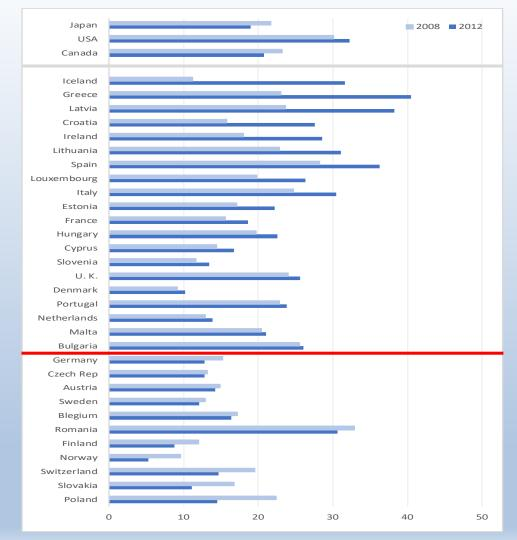
Source: Eurostat, 2016

Net public transfers to children and the elderly in NTA countries (% of their own consumption)



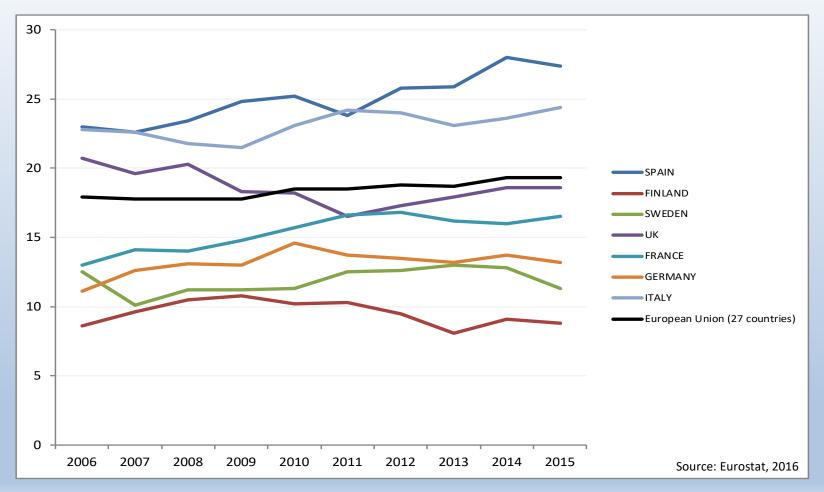
Source: Authors' elaboration from NTA data (www.ntaccounts.org)

Change in child (0-18) poverty rate and social exclusion

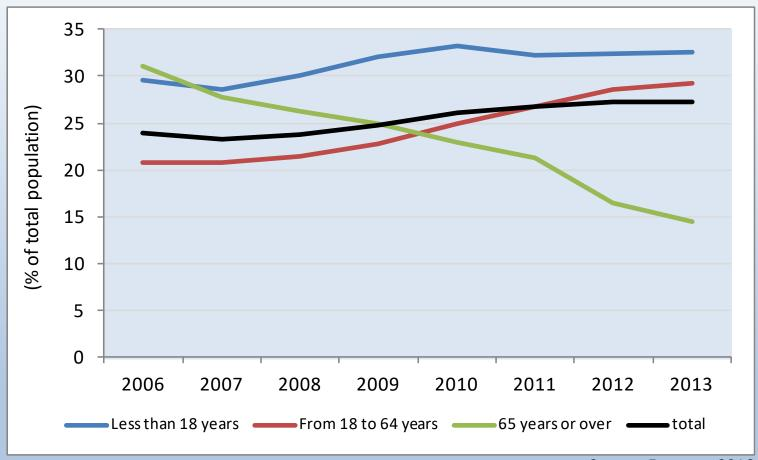


In 20 out of 31
European
countries child
poverty has
increased with
the crisis

People at risk of poverty in Europe (households with children)

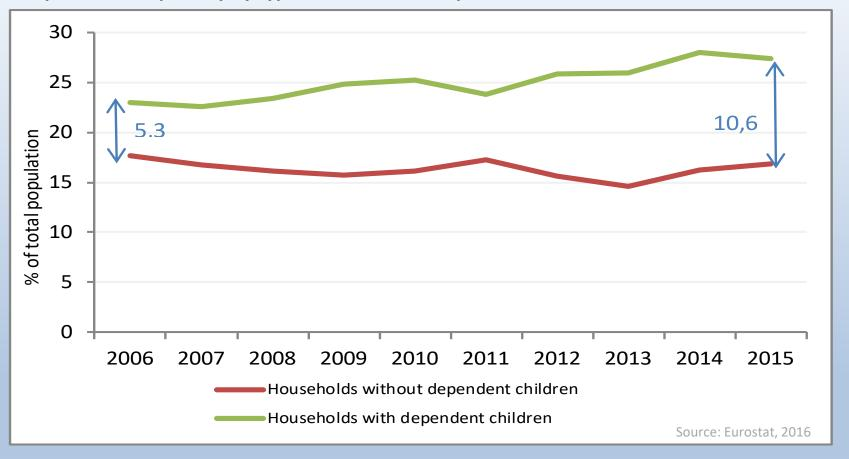


People at risk of poverty or social exclusion by age in Spain



Source: Eurostat, 2016

People at risk of poverty by type of household in Spain



Our contribution

 Use NTA to explore the unequal impact of the crisis by age in Spain

• Estimate NTA for 2012 and compare results with previous available years (2000, 2006 and 2008)

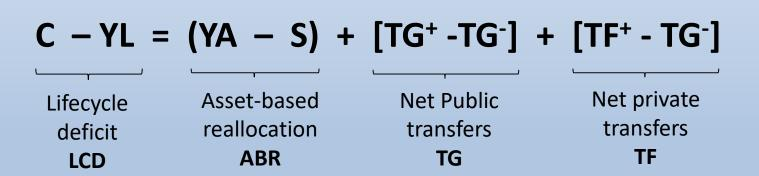
National Transfer Accounts

 Analyses how individuals consume, produce, share resources and save

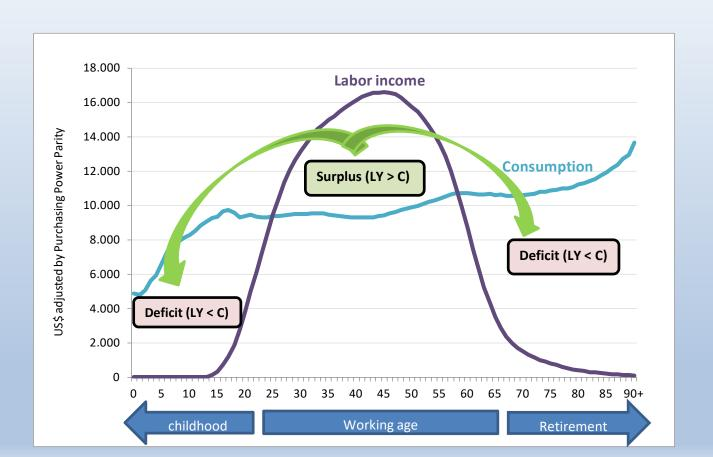
- And how resources are reallocated with intergenerational transfers, through three institutions: Markets, family and the public sector
- NTA complement (and are consistent with) National Accounts, by incorporating age and making it possible to disentangle intergenerational transfers

Basic NTA identity

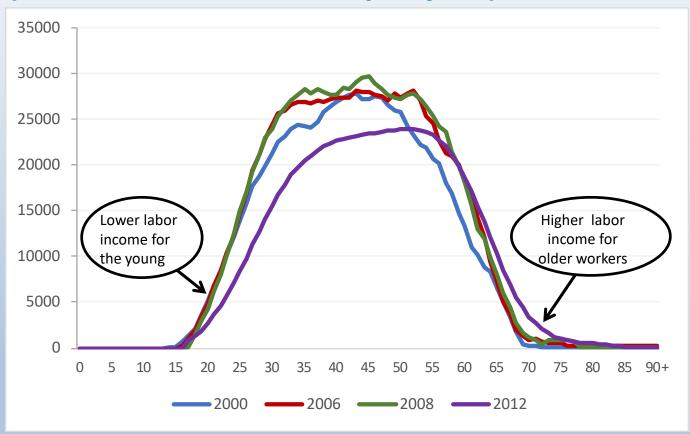
$$YL + YA + TG^+ + TF^+ = C + S + TG^- + TF^-$$
inflows
outflows



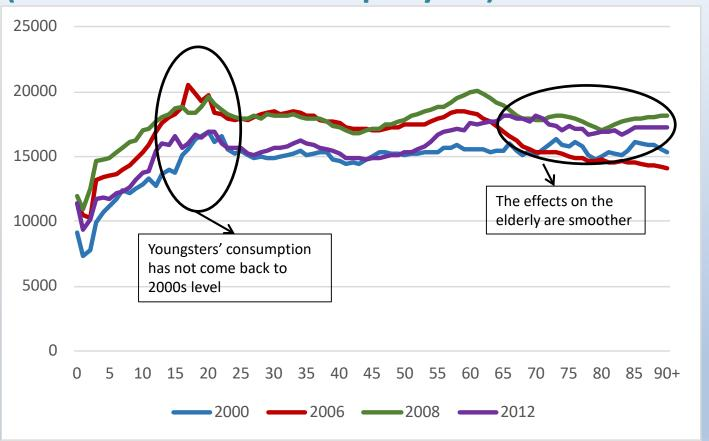
Lifecycle deficit scheme



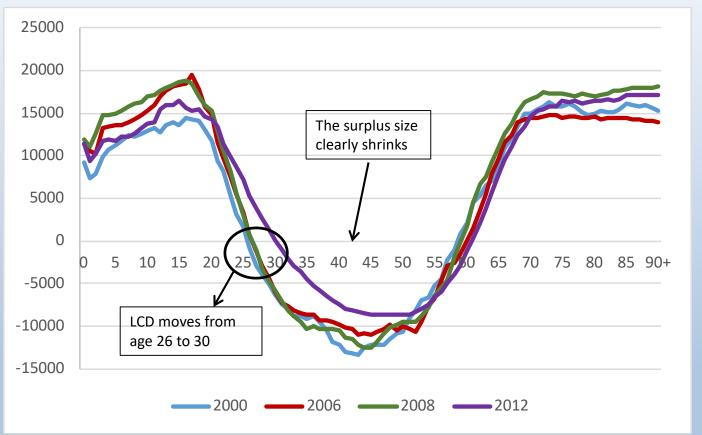
Per capita labor income profile (in constant 2012 euros per year)



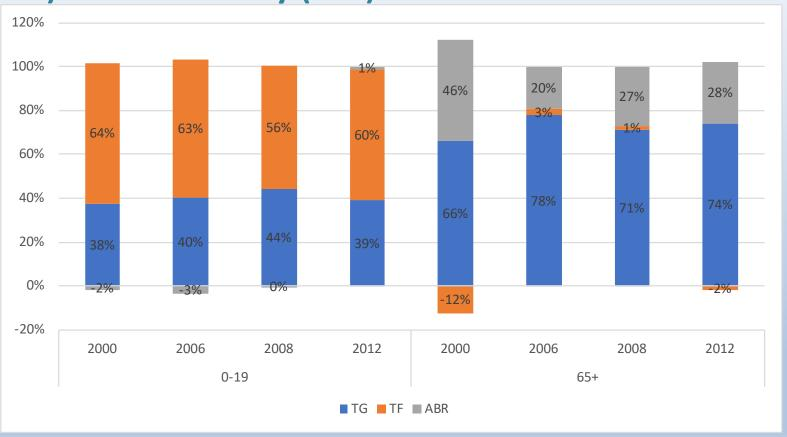
Per capita consumption profile (in constant 2012 euros per year)



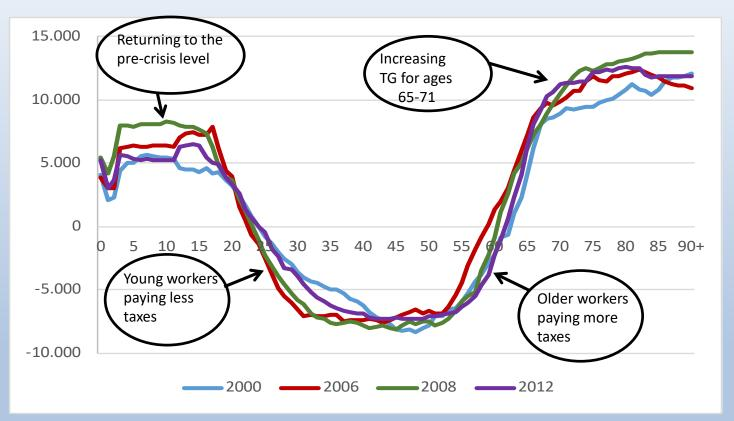
Per capita lifecycle deficit profile (in constant 2012 euros per year)



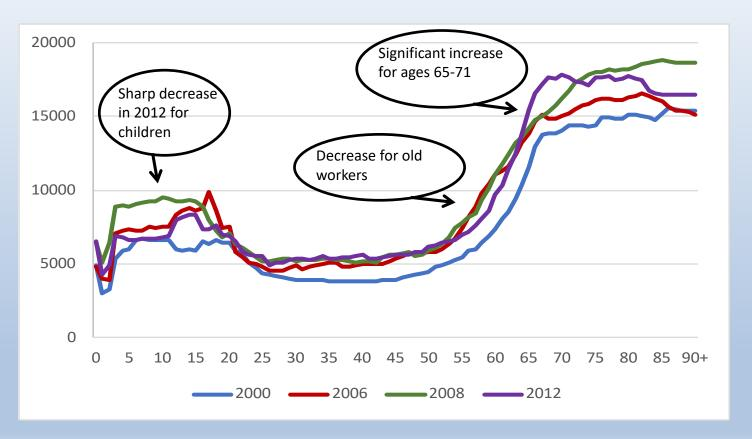
Financing aggregated lifecycle deficit of children (0-19) and the elderly (65+)



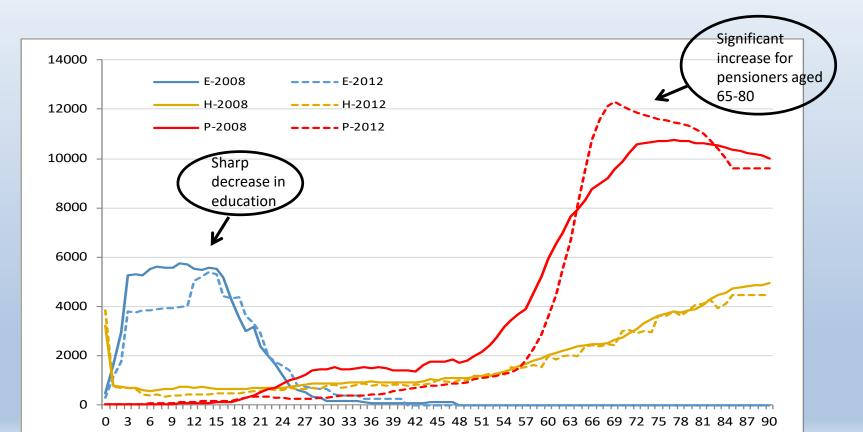
Per capita profile of net public transfers (TG) in Spain



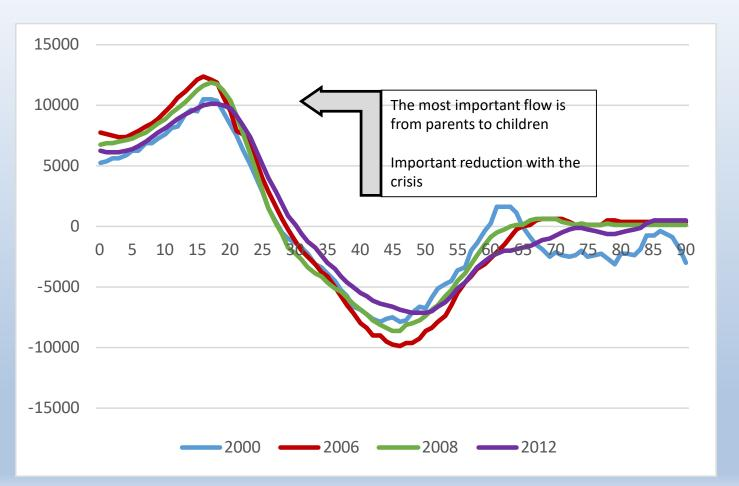
Per capita profiles of public transfers inflows (transfers received)



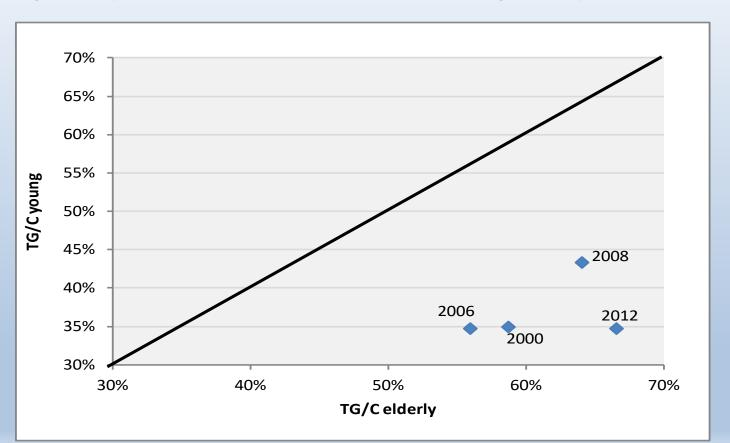
Per capita profiles of public transfers inflows: Education (E), health (H) and contributory pensions (P)



Per capita profiles of net private transfers



Net public transfers to the children and the elderly in Spain (in % of their own consumption)



Main findings

- Children received much less public and private transfers during the crisis, so their consumption has significantly decreased
- Labor income has decreased especially for younger workers
- By contrast, public transfers to the elderly have increased

Main findings

Welfare state systems have proven to be a very effective tool in improving intergenerational redistribution and reducing inequalities

Why are high-income societies highly averse to old-age poverty while they seem to accept child poverty quite easily?

- An automatic policy to protect the elderly and not children?
- Foster education as a way to pre-fund the PAYG pension system